

PSI Services LLC 3210 E Tropicana Las Vegas, NV 89121 https://test-takers.psiexams.com/coplu

## **COLORADO STATE PLUMBING BOARD**



### **CANDIDATE INFORMATION BULLETIN**

Examinations by PSI	Exam Accommodation	4
Guidelines for License Application/Qualification1	Examination Site Closing for an Emergency	4
Examination Fees1	Social Security Number Confidentiality	
Examination Scheduling2	Examination Site Locations	
Internet Registration	Reporting to the Examination Site	
Telephone Registration	Required Identification at the Examination Site	5
Scheduling an Examination4	Security Procedures	5
Reregistering for an Examination4	Taking the Examination by Computer	6
Canceling and Rescheduling an Examination 4	Examination Review	6
Missed Appointment or Late Cancellation 4	Score Reporting	6
	Description of Exam	

Copyright © 2024 by PSI Services LLC

Updated 5/7/2024

#### **EXAMINATIONS BY PSI SERVICES LLC**

This Candidate Information Bulletin provides you with information about the examination and application process for becoming licensed as a Residential, Journeyman and/or Master Plumber in the State of Colorado.

The licensing examinations for Residential, Journeyman, and Master Plumbers are referenced in the 2018 edition of the International Plumbing Code (IPC) and the 2018 edition of the International Residential Building Code of One and Two story Buildings (IRC), and test entry-level competence in the several areas in which licensees are legally allowed to practice.

The licensing examinations require applicants to demonstrate their qualifications in relation to a variety of job task areas and settings. Since the plumbing licensing examinations are not tailored to the specialty in which a particular applicant may practice or intend to practice, once licensed at a particular level (e.g., journeyman plumber), a person may freely choose to practice in any or all of the specialties permitted by the Colorado state plumbing law.

The Board has contracted with PSI Services LLC (PSI) to conduct its examination program. PSI provides examinations through a network of computer examination centers in Colorado. PSI works closely with the State to be certain that examinations meet local as well as national requirements in basic principles and examination development standards.

#### GUIDELINES FOR LICENSE APPLICATION/QUALIFICATION

Upon passing the examination, file a license application with the Division of Professions and Occupations at www.colorado.gov/dora/licensing.

#### **Division of Professions and Occupations**

1560 Broadway, Suite 1350 Denver, CO 80202 Phone: (303) 894-7800 Fax: (303) 894-7693 www.colorado.gov/pacific/dora/Plumbing

Passing of an examination is not a guarantee of licensure. You must still demonstrate that you meet minimum qualifications for licensure according to standards set by Colorado law.

#### **EXAMINATION SCHEDULING PROCEDURES**

#### **FEES**

Examination Fee \$78 Retest Fee \$73

NOTE: EXAMINATION FEES ARE NOT REFUNDABLE OR TRANSFERABLE. THE EXAMINATION FEE IS VALID FOR ONE YEAR FROM THE DATE OF PAYMENT.

#### Implementation of SB 21-077

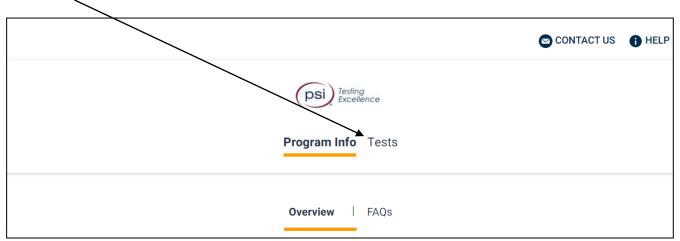
On May 27, 2021, Governor Jared Polis signed <a href="SB21-077 Remove Lawful Presence Verification Credentialing">SB21-077 Remove Lawful Presence Verification Credentialing</a>. The bill specifies that the verification of lawful presence is not required of an applicant for a license, certificate, or registration to practice a regulated profession, and removes such requirements from the Department of Education and the Department of Regulatory Agencies. The bill also authorizes applicants for licensure to utilize their Individual Taxpayer Identification Number (ITIN), or other forms of identification as authorized by each board or program by rule, in addition to a Social Security Number (SSN). The bill also clarifies that this exclusion is state law with regards to eligibility for state and local public benefits.



ONLINE (https://test-takers.psiexams.com/coplu)

For the fastest and most convenient examination scheduling process, register for your examinations online by accessing PSI's registration Website: <u>Click Here</u> or on the email confirmation you received from PSI.

1. Select **TESTS** to create an account.

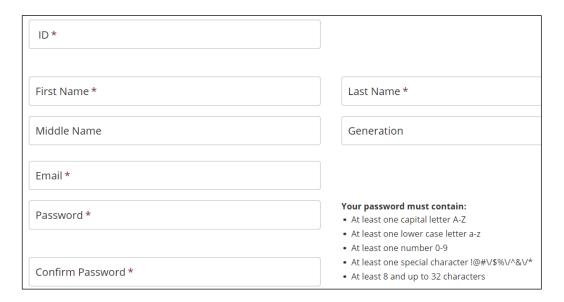


2. Select the examination and you are ready to create an account. Select LOGIN/REGISTER.

To continue the booking process and schedule your test, you must login or create an account.	LOGIN/REGISTER
--	----------------

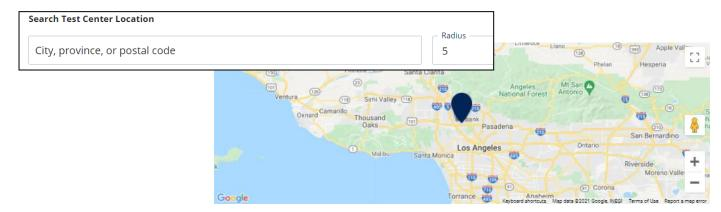
3. You will be prompted to CREATE AN ACCOUNT with PSI.

The first and last name must match exactly with your current, valid, government-issued ID.



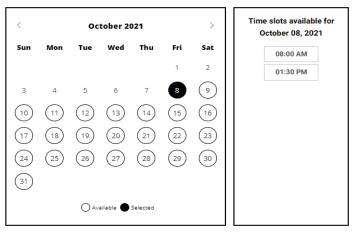


4. Enter the "City or Postal Code" and select FIND.

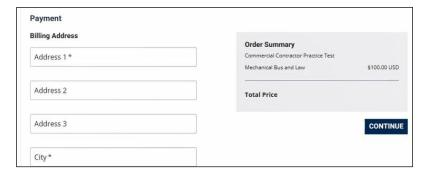


5. Select a date and time to book an appointment.





6. You are now ready to pay.



7. Once payment has been made you will receive a message confirming the test center, booked date, and booked time.





#### **TELEPHONE REGISTRATION**

For telephone registration, you will need a valid credit card (Visa, MasterCard, American Express or Discover).

PSI registrars are available at (855) 898-0710, Monday through Friday between 6:30 am and 9:00 pm, and Saturday-Sunday between 8:00 am and 4:30 pm, Central Time, to receive your payment and schedule your appointment for the examination.

#### SCHEDULING AN APPOINTMENT TO TAKE THE EXAMINATION

Once you have made payment for your examination services, you are ready to schedule your examination. It is important to remember that you are responsible for contacting PSI to schedule your examination. PSI will make every effort to schedule the examination site and time that is most convenient for you. To schedule with a PSI registrar, call (855) 898-0710 Monday through Friday, between 5:30 a.m. and 8:00 p.m., and Saturday, between 7:00 a.m. and 3:30 p.m., Mountain Time. If space is available in the examination site of your choice, you may schedule an examination one (1) day prior to the examination date of your choice, up to 5:00 p.m., Mountain Time. Please be prepared to offer alternate examination appointment choices.

#### **CANCELING AN EXAMINATION APPOINTMENT**

You may cancel and reschedule an examination appointment without forfeiting your fee if your cancellation notice is received 2 days before the scheduled examination date. For example, for a Monday appointment, the cancellation notice would need to be received on the previous Saturday. You may either go on-line to cancel and reschedule or you may call PSI at (855) 898-0710.

Note: A voice mail message is not an acceptable form of cancellation. Please use the PSI Website or call PSI and speak to a Customer Service Representative.

#### **SCHEDULING A RE-EXAMINATION**

It is not possible to make a new examination appointment on the same day you have taken an examination; this is due to processing and reporting scores. A candidate who tests unsuccessfully on a Wednesday can call the next day, Thursday, and retest as soon as Friday, depending upon space availability. In order to retest, you can call PSI to reschedule an exam or go online and reschedule using your account information already in the system.

#### MISSED APPOINTMENT OR LATE CANCELLATION

Your registration will be invalid, you will not be able to take the examination as scheduled, and you will forfeit your examination fee, if you:

- Do not cancel your appointment 2 days before the schedule examination date;
- Do not appear for your examination appointment;
- Arrive after examination start time;

 Do not present proper identification when you arrive for the examination.

#### **EXAM ACCOMMODATIONS**

All PSI examination centers are equipped to provide access in accordance with the Americans with Disabilities Act (ADA) of 1990, and exam accommodations will be made in meeting a candidate's needs. A candidate with a disability or a candidate who would otherwise have difficulty taking the examination should request for alternative arrangements by Clicking Here.

Candidates granted accommodation in accordance with the ADA, MUST schedule their examination by telephone and speak directly with a PSI registrar.

You will need to fill this out if requesting to test out of state.

#### **ENGLISH AS A SECOND LANGUAGE**

Upon receipt of the English as a Second Language request form (found at the end of this booklet) and a letter from your English instructor or sponsoring company (on letterhead), certifying that English is not your primary language, a candidate will be granted time and one-half to complete the examination. Please use the Exam Accommodations Request Form at the end of this Candidate Information Booklet to submit your request and provide the required documents. On the day of testing you will be permitted to bring a word-for-word translation dictionary that does not contain any notes, writing or definitions.

#### **EXAMINATION SITE CLOSING FOR AN EMERGENCY**

In the event that severe weather or another emergency forces the closure of an examination site on a scheduled examination date, your examination will be rescheduled. PSI personnel will attempt to contact you in this situation. However, you may check the status of your examination schedule by calling (855) 898-0710 select option #5. Every effort will be made to reschedule your examination at a convenient time as soon as possible. You may also check our website at https://test-takers.psiexams.com/coplu.

#### **EXAMINATION SITE LOCATIONS**

The PSI Occupational Licensing examinations are administered at the examination centers listed below:

Denver (Centennial) 12150 E. Briarwood Ave, Suite 270 Centennial, CO 80112

EXIT I-25 AT ARAPAHOE ROAD. HEAD EAST ON ARAPAHOE (AWAY FROM THE MOUNTAINS) TO PEORIA (5 TRAFFIC LIGHTS). TURN RIGHT ON PEORIA AND LEFT ON BRIARWOOD.

Denver (Wheat Ridge) 4891 Independence St #220 Wheat Ridge, CO 80033

FROM 1-70W, MERGE ONTO KIPLING ST/CO-391N. TURN RIGHT ONTO W 49TH AVE. TAKE THE 1ST RIGHT ONTO INDEPENDENCE ST.



#### **Fort Collins** 3000 S. College Ave, Suite 206 Fort Collins, CO 80525

FROM I-25N TOWARDS FORT COLLINS, TAKE THE HARMONY ROAD EXIT. TURN LEFT ONTO CO-68/COUNTY HWY-38/E HARMONY RD. TURN RIGHT ONTO S COLLEGE AVE/US-287 N. GO RIGHT ON SWALLOW AND ENTER THE SECOND DRIVEWAY ON THE LEFT. THE TEST CENTER IS IN THE SECOND BUILDING. PARKING IS AT THE BACK OF THE BUILDING.

#### **Pueblo** 803 West 4th Street, #803S Pueblo, CO 81003

FROM 1-25 SOUTH, TAKE CITY CENTER DRIVE EXIT (EXIT 98B/CO96). TURN LEFT ONTO CITY CENTER DRIVE. TURN RIGHT ONTO N SANTA FE AVE. TURN LEFT ONTO W 4TH STREET, STAY ON 4TH ST. AFTER YOU PASS WEST ST, THE LOCATION IS ON THE RIGHT SIDE OF THE STREET. PUEBLO CENTRAL PLAZA, LARGE PARKING LOT, ACROSS FROM WAYSIDE CROSS GOSPEL RESCUE MISSION. THE OFFICE COMPLEX ENTRY DOOR IS NEXT TO A LARGE USPS MAIL BOX.

FROM I-25 NORTH, TAKE THE 6TH ST EXIT, THIS EXIT TURNS INTO 6TH ST. TURN LEFT ONTO N SANTA FE AVE. TURN RIGHT ONTO W 4TH STREET, STAY ON 4TH ST. AFTER YOU PASS WEST ST THE LOCATION IS ON THE RIGHT SIDE OF THE STREET. PUEBLO CENTRAL PLAZA, LARGE PARKING LOT, ACROSS FROM WAYSIDE CROSS GOSPEL RESCUE MISSION. THE OFFICE COMPLEX ENTRY DOOR IS NEXT TO A LARGE USPS MAIL BOX.

#### **Colorado Springs** 5050 Edison Avenue, #122 Colorado Springs, CO 80915

DRIVING DIRECTIONS COMING FROM DENVER, COLORADO (NORTH OF COLORADO SPRINGS), TAKE 1-25 S / US-87 S TOWARD COLO SPGS. MERGE ONTO N ACADEMY BLVD VIA EXIT 150 TOWARD CO-83. STAY STRAIGHT TO GO ONTO N ACADEMY BLVD/CO-83 S. TURN LEFT TO TAKE THE US-24-BL E RAMP TOWARD LIMON. MERGE ONTO E PLATTE AVE / US-24 BL E. TURN LEFT ONTO WOOTEN RD. TURN RIGHT ONTO EDISON ST. END AT COLORADO SPRING.

DRIVING FROM WOODLAND PARK, COLORADO (WEST OF COLORADO SPRINGS) START OUT GOING EAST ON US-24 E TOWARD N PINE ST. MERGE ONTO I-25 S / US-24 E. MERGE ONTO US-24 E VIA EXIT 139 TOWARD LIMON / AIRPORT. TURN LEFT ONTO S ACADEMY BLVD / CO-83 N. TAKE THE US-24-BL E RAMP TOWARD LIMON. MERGE ONTO E PLATTE AVE / US-24 BL E. TURN LEFT ONTO WOOTEN RD. TURN RIGHT ONTO EDISON ST. END AT COLORADO SPRINGS.

DRIVING DIRECTIONS FROM PUEBLO, COLORADO (SOUTH OF COLORADO SPRINGS) START OUT GOING NORTH ON 1-25 N / US-87 N / US-85 N. TAKE THE CO-83 / ACADEMY BLVD EXIT- EXIT 135. MERGE ONTO S ACADEMY BLVD / CO-83 N TOWARD AIRPORT. TAKE THE US-24-BL E RAMP TOWARD LIMON. MERGE ONTO E PLATTE AVE / US-24 BL E. TURN LEFT ONTO WOOTEN RD. TURN RIGHT ONTO EDISON ST. END AT COLORADO SPRINGS.

DRIVING DIRECTIONS FROM LIMON, COLORADO (EAST OF COLORADO SPRINGS) PROCEED ON US-24 W. STAY STRAIGHT TO GO ONTO E PLATTE AVE / US-24 BL W. TURN RIGHT ONTO BABCOCK RD. TURN LEFT ONTO EDISON ST. END AT COLORADO SPRINGS.

#### **Grand Junction**

#### 743 Horizon Court, #203

#### Grand Junction, CO 81506

FROM I-70 WEST TURN RIGHT ONTO HORIZON DRIVE EXIT, #31. GO FOR 0.3 MILES TURN RIGHT ONTO HORIZON CT.

FROM I-70 EAST TURN LEFT ONTO HORIZON DRIVE EXIT, #31 AND

TURN RIGHT ONTO HORIZON CT.

FROM US-50 TURN RIGHT ON 32 RD. GO FOR APPROXIMATELY 5 MILES. TURN RIGHT ONTO 1-70 BUSINESS LOOP. CONTINUE ON 1-70 BUSINESS LOOP UNTIL IT MERGES WITH US 1-70. TAKE US 1-70 WEST TOWARDS GREENRIVER. TAKE THE HORIZON DRIVE EXIT #31. TURN RIGHT ONTO HORIZON DR AND RIGHT ONTO HORIZON CT. THE SITE IS THE LAST BUILDING ON YOUR RIGHT. THE DOOR ON THE EAST SIDE OF THE BUILDING IS THE ENTRANCE TO USE.

Durango 799 East 3rd Street, Suite 3 Durango, CO 81301

FROM HWY 550: TURN EAST ON COLLEGE DRIVE. GO STRAIGHT THEN TURN RIGHT ON EAST 8TH AVENUE. FOLLOW UNTIL EAST 3RD STREET. PSI TESTING IS ON THE RIGHT IN SUITE 3.

Additionally, PSI has examination centers in many other regions across the United States. You may take this examination at any of these locations by Clicking Here. You must request thru Test Accommodations Request.

#### REPORTING TO THE EXAMINATION SITE

On the day of the examination, you should arrive at least 30 minutes before your appointment. This extra time is for signin, identification, and familiarizing you with the examination process.

If you arrive late, you may not be admitted to the examination site and you will forfeit your examination registration fee.

#### REQUIRED IDENTIFICATION AT EXAMINATION SITE

You must provide 1 form of identification. The identification must match the name you scheduled with.

NOTE: ID must contain candidate's signature, photo, be valid and unexpired.

- State issued driver's license
- State issued identification card
- **US Government Issued Passport**
- US Government Issued Military Identification Card (not allowed for remote testing)
- US Government Issued Alien Registration Card
- Canadian Government Issued ID

Failure to bring the proper documentation invalidates your registration. You will not be able to take the examination as scheduled, and you will forfeit your examination fee.

#### **SECURITY PROCEDURES**

The following security procedures will apply during the examination:

- You will have access to an online calculator.
- Candidates may take only approved items into the examination room.
- All personal belongings of candidates, with the exception of close-fitting jackets or sweatshirts, should be placed in the secure storage provided at each site prior to entering the examination room. Personal belongings include, but are not limited to, the following items:
  - Electronic devices of any type, including cellular / mobile phones, recording devices, electronic watches, cameras, pagers, laptop computers, tablet computers (e.g., iPads), music players (e.g., iPods), smart watches, radios, or electronic games.
  - Bulky or loose clothing or coats that could be used to conceal recording devices or notes, including coats, shawls, hooded clothing, heavy jackets, or overcoats.



- Hats or headgear not worn for religious reasons or as religious apparel, including hats, baseball caps, or visors.
- Other personal items, including purses, notebooks, reference or reading material, briefcases, backpacks, wallets, pens, pencils, other writing devices, food, drinks, and good luck items.
- Person(s) accompanying an examination candidate may not wait in the examination center, inside the building or on the building's property. This applies to guests of any nature, including drivers, children, friends, family, colleagues or instructors.
- No smoking, eating, or drinking is allowed in the examination center.
- During the check in process, all candidates will be asked if they possess any prohibited items. Candidates may also be asked to empty their pockets and turn them out for the proctor to ensure they are empty. The proctor may also ask candidates to lift up the ends of their sleeves and the bottoms of their pant legs to ensure that notes or recording devices are not being hidden there.
- Proctors will also carefully inspect eyeglass frames, tie tacks, or any other apparel that could be used to harbor a recording device. Proctors will ask to inspect any such items in candidates' pockets.
- If prohibited items are found during check-in, candidates shall put them in the provided secure storage or return these items to their vehicle. PSI will not be responsible for the security of any personal belongings or prohibited items.
- Any candidate possessing prohibited items in the examination room shall immediately have his or her test results invalidated, and PSI shall notify the examination sponsor of the occurrence.
- Any candidate seen giving or receiving assistance on an examination, found with unauthorized materials, or who violates any security regulations will be asked to surrender all examination materials and to leave the examination center. All such instances will be reported to the examination sponsor.
- Copying or communicating examination content is violation of a candidate's contract with PSI, and federal and state law. Either may result in the disqualification of examination results and may lead to legal action.
- Once candidates have been seated and the examination begins, they may leave the examination room only to use the restroom, and only after obtaining permission from the proctor. Candidate will not receive extra time to complete the examination.

#### TAKING THE EXAMINATION BY COMPUTER

The examination will be administered via computer. You will be using a mouse and computer keyboard.

#### **TUTORIAL**

Before you start your examination, an introductory tutorial is provided on the computer screen. The time you spend on this tutorial, up to 15 minutes, DOES NOT count as part of your examination time. Sample questions are included following the tutorial so that you may practice answering questions and reviewing your answers.



One question appears on the screen at a time. During the examination, minutes remaining will be displayed at the top of the screen and updated as you record your answers.

IMPORTANT: After you have entered your responses, you will later be able to return to any question(s) and change your response, provided the examination time has not run out.

#### **EXAMINATION REVIEW**

PSI, in cooperation with the Colorado Division of Professions and Occupations, will be constantly evaluating the examinations being administered to ensure that the examinations accurately measure competency in the required knowledge areas. While taking the examination, examinees will have the opportunity to provide comments on any questions, by clicking the Comments button on the Exam Question Screen. These comments will be analyzed by PSI examination development staff. PSI does not respond to individuals regarding these comments, all substantive comments are reviewed. This is the only review of examination materials available to candidates.

#### **RESULT REPORTING**

Your score will be given to you immediately following completion of the examination.

You may request a duplicate score report after your examination by emailing scorereport@psionline.com.

#### **EXAMINATION CONTENT OUTLINE**

#### **NON-SCORED QUESTIONS**

Your examination contains non-scored questions. The use of such questions is an essential step in developing accurate future examinations. These questions will NOT be scored and time to answer them has been added to the time allowed.

#### **REFERENCE LIST**

All examination questions are consistent with the 2021 edition of the International Plumbing Code (IPC) and the 2021 edition of the International Residential Building Code of One and Two story Buildings (IRC). The IPC and IRC will be provided at the test center. You may not write, highlight, underline, and/or index in the references. You may not use any other materials. Note: the test is solely based on the 2021 IPC and IRC, which is adopted into the Colorado Plumbing Code by reference. The test is not based on state amendments to the 2021 IPC and IRC within the Colorado Plumbing Code.

Candidates are encouraged to review the IPC and IRC, especially in regard to those job task areas in which they need preparation. Also, review of plumbing theory and common formulas is advised. Any of the several commonly 7 used textbooks adopted by apprenticeship and community college training programs will be sufficient for this purpose.



It is your responsibility to know and to be able to use basic plumbing theory formulas since such knowledge may be required to work problems in the job task area of the examination entitled Job Task X: Calculations. Formulas will not be provided to you at the test center and are not allowed in during the test.

#### **SCORING THE EXAMINATION**

The RP, JP, and MP licensing examinations are scored using a "compensatory scored model". The compensatory scored model evaluates all responses the candidate provides across all **scored** (non-pre-test) items, allowing the candidate to compensate for weaknesses in some Job Task Areas when strengths in other Job Task Areas are demonstrated.

All scored items that are answered correctly receive 1 point each and all scored items that are answered incorrectly or are not answered receive 0 points each. The candidate's final performance is then compared to the pass standard derived for each form of the licensing examination. Pre-test items are not scored and are not counted in the determination of the candidate's final performance.

The candidate earns a "Pass" if his or her final performance meets or exceeds the minimum pass standard deemed essential for safe practice upon entry as a newly-licensed practitioner. The candidate "Fails" if his or her final performance does not satisfy the minimal competence required for entry-level safe practice.

#### **EXAMINATION CONTENT OUTLINES**

#### Effective thru 5/22/24

Journeyman Plumber 100 Scored Items - 240 Minutes 70% (70 Items Correct) to Pass Up to 10 Non-Scored Items - 30 Minutes

Examination Content Area	# of Items
Water Supply	12
Vents	20
Fixtures and Equipment	8
Piping Support and System Protection	5
Traps, Interceptors, and Separators	5
Storm Drainage Systems	10
Sanitary Drainage Systems	20
Indirect and Special Waste Piping	5
Isometric Analysis	5
Residential Fire Sprinklers	5
Water Heaters	5

# Residential Plumber 100 Scored Items - 240 Minutes 70% (70 Items Correct) to Pass Up to 10 Non-Scored Items - 30 Minutes

Examination Content Area	# of Items
Water Supply	15
Vents	21
Fixtures and Equipment	12
Piping Support and System Protection	11

Traps	5
Sanitary Drainage Systems	21
Residential Fire Sprinklers	7
Water Heaters	8

Master Plumber
120 Scored Items - 270 Minutes
70% (84 Items Correct) to Pass
Up to 10 Non-Scored Items - 30 Minutes

Examination Content Area	# of Items
Water Supply	14
Vents	22
Fixtures and Equipment	10
Piping Support and System Protection	6
Traps, Interceptors, and Separators	6
Storm Drainage Systems	12
Sanitary Drainage Systems	22
Indirect and Special Waste Piping	6
Isometric Analysis	10
Residential Fire Sprinklers	6
Water Heaters	6

Journeyman Plumber (6 plus Year Apprentice Examination) 100 Scored Items - 240 Minutes 70% (70 Items Correct) to Pass Up to 10 Non-Scored Items - 30 Minutes

Examination Content Area	# of Items
Water Supply	12
Vents	20
Fixtures and Equipment	8
Piping Support and System Protection	5
Traps, Interceptors, and Separators	5
Storm Drainage Systems	10
Sanitary Drainage Systems	20
Indirect and Special Waste Piping	5
Isometric Analysis	5
Residential Fire Sprinklers	5
Water Heaters	5

#### Effective 5/23/24

Journeyman Plumber 100 Scored Items - 240 Minutes 70% (70 Items Correct) to Pass Up to 10 Non-Scored Items - 30 Minutes

Examination Content Area	# of Items
Water Supply	15
Vents	18
Fixtures and Equipment	8
General Regulations	5
Traps, Interceptors, and Separators	5
Storm Drainage Systems	10
Sanitary Drainage Systems	20
Indirect and Special Waste Piping	5
Isometric Analysis	5
Residential Fire Sprinklers	2
Water Heaters	7



#### **Residential Plumber**

100 Scored Items - 240 Minutes 70% (70 Items Correct) to Pass

Up to 10 Non-Scored Items - 30 Minutes

Examination Content Area	# of Items
Water Supply	18
Vents	21
Fixtures and Equipment	12
General Regulations	11
Traps	5
Sanitary Drainage Systems	21
Residential Fire Sprinklers	4
Water Heaters	8

#### **Master Plumber**

120 Scored Items - 270 Minutes 70% (84 Items Correct) to Pass

Up to 10 Non-Scored Items - 30 Minutes

Examination Content Area	# of Items
Water Supply	16
Vents	20
Fixtures and Equipment	10
General Regulations	6
Traps, Interceptors, and Separators	6
Storm Drainage Systems	12
Sanitary Drainage Systems	22
Indirect and Special Waste Piping	6
Isometric Analysis	10
Residential Fire Sprinklers	4
Water Heaters	8

Journeyman Plumber (6 plus Year Apprentice Examination) 100 Scored Items - 240 Minutes 70% (70 Items Correct) to Pass

Up to 10 Non-Scored Items - 30 Minutes

Examination Content Area	# of Items
Water Supply	15
Vents	18
Fixtures and Equipment	8
General Regulations	5
Traps, Interceptors, and Separators	5
Storm Drainage Systems	10
Sanitary Drainage Systems	20
Indirect and Special Waste Piping	5
Isometric Analysis	5
Residential Fire Sprinklers	2
Water Heaters	7

#### **SAMPLE QUESTIONS**

- When setting fixtures, a water closet needs 15" center to side wall. What is the minimum knee clearance to wall or door in front of water closet?
  - (A) 19"
  - (B) 21"
  - (C) 23"



(D) 24"

Code Section 405.3.1

- 2. With a 2" trap and 2" fixture drain, the maximum arm length between the vent and the trap is?
  - (A) 4'
  - (B) 5'
  - (C) 6'
  - (D) 8'

Code Section Table 906.1

- 3. A drum trap can be used for? (journeyman & master only)
  - (A) Bath tub
  - (B) Laundry tray
  - (C) Floor drain
  - (D) Solids interceptor

Code Section 1002.3

Answers: 1/B, 2/D, 3/D

PSI Services LLC 3210 E Tropicana Las Vegas, NV 89121