

PSI Services LLC 3210 E Tropicana Las Vegas, NV 89121

https://test-takers.psiexams.com/tdlnrp Email: TDLRSupport@psionline.com

TEXAS DEPARTMENT OF LICENSING AND REGULATION

WELL DRILLER CANDIDATE INFORMATION BULLETIN



The waiver on expiration dates for DL and ID cards ends on April 14, 2021. DPS encourages candidates who need to renew to schedule an appointment online at their local driver's license office.

Examination Procedures	Reporting to the Examination Site
Internet Scheduling1	Required Identification 3
Telephone Scheduling2	Security Procedures 4
Canceling an Examination2	Taking the Examination by Computer 4
Missed Appointment or Late Cancellation 3	Examination Review 5
Exam Accommodations3	Examination Site Locations 5
Foreign Languages3	Score Reporting 8
Emergency Examination Site Closing	Examination Content Outlines 8
	Fxam Accommodations Request Form Fnd of Bulletin

Please refer to our website to check for the most updated information at https://test-takers.psiexams.com/tdlnrp

EXAMINATION SCHEDULING PROCEDURES


The Texas Department of Licensing & Regulation (TDLR) has contracted with PSI Services LLC (PSI) to deliver its examinations.

Upon TDLR approval of eligibility, you will receive an email confirmation with instructions for scheduling an appointment to take the examination. (If you have not provided an email address, you will receive a postcard via U.S. Mail with this information).

ON-LINE SCHEDULING VIA WEBSITE

For the fastest and most convenient examination scheduling process, register for your examinations online by accessing PSI's registration Website: (https://test-takers.psiexams.com/tdlnrp)

1. Select Sign In/Create Account.



2. You will be prompted to CREATE AN ACCOUNT with PSI.

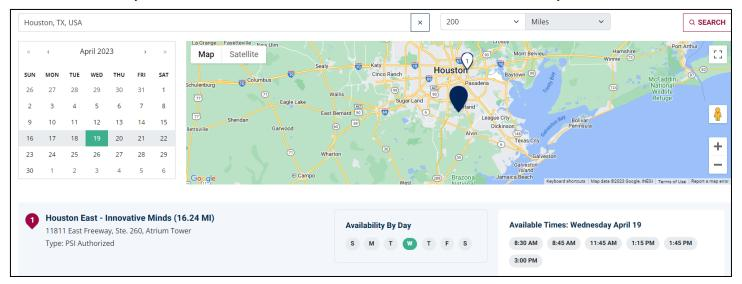
The first and last name must match exactly with your current, valid, government-issued ID.

TDLR ID# *	
First Name *	Last Name *
Middle Name	Generation
Email *	
Password *	Your password must contain:
Password "	 At least one capital letter A-Z
	 At least one lower case letter a-z
	 At least one number 0-9
	 At least one special character !@#V\$%V^&V*
Confirm Password *	At least 8 and up to 32 characters

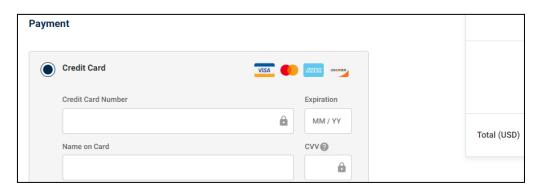


1

3. Enter the "City or Postal Code" and select SEARCH. You will then select the date and time you would like to test.



4. You are now ready to pay.



5. Once payment has been made you will receive a message confirming the test center, booked date, and booked time.



TELEPHONE REGISTRATION

For telephone registration, you will need a valid credit card (Visa, MasterCard, American Express or Discover). PSI registrars are available at (833) 333-4741, Monday through Friday between 6:30 am and 9:00 pm, and Saturday-Sunday between 8:00 am and 4:30 pm, Central Time, to receive your payment and schedule your appointment for the examination.

CANCEL OR RESCHEDULE AN EXAMINATION APPOINTMENT

You may cancel and reschedule an examination appointment without forfeiting your fee if your cancellation notice is received 2 days before the scheduled examination date. For example, for a Monday appointment, the cancellation notice would need to be received on the previous Saturday. You may call PSI at (833) 333-4741 or use the PSI Website.

Note: A voicemail or email message is not an acceptable form of cancellation. Please use the PSI Website or call PSI to speak directly to a Customer Service Representative.



MISSED APPOINTMENT OR LATE CANCELLATION

Your registration will be invalid, you will not be able to take the examination as scheduled, and you will forfeit your examination fee, if you:

- Do not cancel your appointment 2 days before the schedule examination date;
- Do not appear for your examination appointment;
- Arrive after examination start time;
- Do not present proper identification when you arrive for the examination.

EXAM ACCOMMODATIONS

All PSI examination centers are equipped to provide access in accordance with the Americans with Disabilities Act (ADA) of 1990, and exam accommodations will be made in meeting a candidate's needs. A candidate with a disability or a candidate who would otherwise have difficulty taking the examination should request for alternative arrangements by <u>Clicking Here</u> or fill out the form at the end of this Candidate Information Bulletin. This form also includes out-of-state testing requests.

FOREIGN LANGUAGES

Examinations are available in English and Spanish for no additional cost. To take one of these examinations you must indicate your language preference when you schedule your examination.

For languages other than English or Spanish, you may request to have the examination translated by contacting PSI and paying an additional cost for each translation. You will be advised of the cost once PSI receives the quote for the translation. This fee will be paid by the candidate. Please fill out the form at the end of this Candidate Information Bulletin.

Candidates may also bring a bound Word-to-Word translation dictionary. The dictionary cannot contain pictures or definitions. Candidates are not permitted to bring in any additional papers (loose or attached) with their dictionary. Highlighting, underlining, indexing or marking in the dictionary prior to or during the examination is prohibited. Any candidate caught writing, highlighting, underlining, and or indexing in the dictionary during the examination will be subject to forfeiting their dictionary, termination of their examination and reporting the incident to the Texas Department of Licensing and Regulation.

EXAMINATION SITE CLOSING FOR AN EMERGENCY

In the event that severe weather or another emergency forces the closure of an examination site on a scheduled examination date, your examination will be rescheduled. PSI personnel will attempt to contact you in this situation. However, you may check the status of your examination schedule by calling (833) 333-4741. Every effort will be made to reschedule your examination at a convenient time as soon as possible.

REPORTING TO THE EXAMINATION SITE

On the day of the examination, you should arrive 30 minutes prior to your scheduled appointment time. This allows time for sign-in and identification verification. NO conversing or any other form of communication among candidates is permitted once you enter the examination area.

If you arrive late, you will NOT be admitted to the examination site and you will forfeit your examination registration fee.

REQUIRED IDENTIFICATION AT EXAMINATION SITE

You must provide 1 form of identification. The identification must be a VALID form of government-issued identification for example, driver's license*, state ID, or passport, which bears your printed name, photograph, signature or fingerprint, date of birth, and expiration date. Identification provided must match all information provided by TDLR to PSI upon eligibility. If your ID does not contain the required information, you may be asked to provide other forms of valid identification to confirm your identity. A digital copy of your identification documentation will be taken upon check in and stored with your personal data.

*An expired driver's license will be accepted <u>only</u> if accompanied by a VALID Texas Department of Public Safety temporary permit. Likewise, the temporary permits must be accompanied by the expired DPS driver's license.

If you cannot provide the required identification, you must call (833) 333-4741 at least 3 weeks prior to your scheduled appointment to arrange a way to meet this security requirement. Failure to provide the required identification at the time of the examination without notifying PSI is considered a missed appointment, and you will not be able to take the examination and will forfeit your examination fee.



3

SECURITY PROCEDURES

The following security procedures will apply during the examination:

- Only non-programmable calculators that are silent, battery-operated, do not have paper tape printing capabilities, and do not
 have a keyboard containing the alphabet will be allowed in the examination site.
- Candidates may take only approved items into the examination room.
- All personal belongings of candidates should be placed in the secure storage provided at each site prior to entering the examination room. Personal belongings include, but are not limited to, the following items:
 - Electronic devices of any type, including cellular / mobile phones, recording devices, electronic watches, cameras, pagers, laptop computers, tablet computers (e.g., iPads), music players (e.g., iPods), smart watches, radios, or electronic games.
 - **Bulky or loose clothing or coats** that could be used to conceal recording devices or notes. For security purposes outerwear such as, but not limited to: open sweaters, cardigans, shawls, scarves, vests, jackets and coats are not permitted in the testing room. In the event you are asked to remove the outerwear, appropriate attire, such as a shirt or blouse should be worn underneath.
 - Hats or headgear not worn for religious reasons or as religious apparel, including hats, baseball caps, or visors.
 - Other personal items, including purses, notebooks, reference or reading material, briefcases, backpacks, wallets, pens, pencils, other writing devices, food, drinks, and good luck items.
- Person(s) accompanying an examination candidate may not wait in the examination center, inside the building or on the building's property. This applies to guests of any nature, including drivers, children, friends, family, colleagues or instructors.
- No smoking, eating, or drinking is allowed in the examination center.
- During the check in process, all candidates will be asked if they possess any prohibited items. Candidates may also be asked to empty their pockets and turn them out for the proctor to ensure they are empty. The proctor may also ask candidates to lift up the ends of their sleeves and the bottoms of their pant legs to ensure that notes or recording devices are not being hidden there.
- Proctors will also carefully inspect eyeglass frames, tie tacks, or any other apparel that could be used to harbor a recording device. Proctors will ask to inspect any such items in candidates' pockets.
- If prohibited items are found during check-in, candidates shall put them in the provided secure storage or return these items to their vehicle. PSI will not be responsible for the security of any personal belongings or prohibited items.
- Any candidate possessing prohibited items in the examination room shall immediately have his or her test results invalidated, and PSI shall notify the examination sponsor of the occurrence.
- Any candidate seen giving or receiving assistance on an examination, found with unauthorized materials, or who violates any
 security regulations will be asked to surrender all examination materials and to leave the examination center. All such
 instances will be reported to the examination sponsor.
- Copying or communicating examination content is violation of a candidate's contract with PSI, and federal and state law. Either
 may result in the disqualification of examination results and may lead to legal action.
- Once candidates have been seated and the examination begins, they may leave the examination room only to use the restroom, and only after obtaining permission from the proctor. Candidate will not receive extra time to complete the examination.

TAKING THE EXAM BY COMPUTER

The examination will be administered via computer. You will be using a mouse and computer keyboard.

IDENTIFICATION SCREEN

You will be directed to a semiprivate testing station to take the examination. When you are seated at the testing station, you will be prompted to confirm your name, identification number, and the examination for which you are registered.

TUTORIAL

Before you start your examination, an introductory tutorial is provided on the computer screen. The time you spend on this tutorial, up to 15 minutes, DOES NOT count as part of your examination time. Sample questions are included following the tutorial so that you may practice answering questions and reviewing your answers.

TEST QUESTION SCREEN

One question appears on the screen at a time. During the examination, minutes remaining will be displayed at the top of the screen and updated as you record your answers.

IMPORTANT: After you have entered your responses, you will later be able to return to any question(s) and change your response, provided the examination time has not run out.



EXAMINATION REVIEW

PSI, in cooperation with TDLR, will be regularly evaluating the examinations being administered to ensure that the examinations accurately measure competency in the required knowledge areas. While taking the examination, examinees will have the opportunity to provide comments on any questions. Comments may be entered by clicking the Comments link on the function bar of the test question screen.

These comments will be analyzed by PSI examination development staff. Although PSI does not respond to individuals regarding these comments, all substantive comments are reviewed. If a discrepancy is found during the comment review, PSI and the department may re-evaluate candidate results and adjust them accordingly. This is the only review of the written examination available to candidates.

EXAMINATION SITE LOCATIONS

Abilene

Commerce Plaza 1290 S. Willis, Suite 109 Abilene, TX 79605

The test site is on the corner of South 14th Street and Willis. The site is behind the First Financial Bank.

Amarillo

4312 Teckla, Suite 500 Amarillo, TX 79109

Exit off I-40 to Western and go South one street passed the 7th traffic light to Ridgecrest and turn right. Stay on Ridgecrest until you come to the red brick office complex on the left side corner of Ridgecrest and Teckla. 4312 is the 3rd building facing Teckla. Ste 500 is the end suite on the North side of the building.

From Canyon, take Bell St exit and go North to traffic light at 45th St and turn right. Turn left at the 2nd traffic light to Teckla.

Arlington

Centerpoint IV

2401 E. Randol Mill Road, Suite 160

Arlington, TX 76011

From TX-360 S - Take the TX-180 exit towards Division St. Merge onto N Watson Rd. Take a slight left towards S. Watson Rd. Use the middle lane to turn left onto E Randol Mill Rd. The Centerpoint IV building will be on your right.

From I-30 E - Take exit 28 toward Baird farm Road/Ballpark Way/Legends Way. Merge onto E Copeland Rd. Take a slight right onto TX-360 Frontage Rd/N Watson Rd. Turn Right onto East Randol Mill Rd. The Centerpoint IV building will be on your right.

Austin

8101 Cameron Road, Ste. 106

Austin, TX 78754

Directions - From I-35 South - Take I-35 S to exit 238A-238B for US290 towards Houston. Continue onto US290 E. Take the exit towards Airport/US-183/Lampasas/Lockhart. Merge onto US 290 Frontage Rd. Turn left onto Ed Bluestein Blvd. Continue onto E Anderson Ln. Turn right on Rutherford Ln. Go about ½ mile and then turn left into the parking lot of walnut Creek Office Park. The building is on the corner of Cameron Rd and Rutherford Lane.

Austin

8000 Anderson Square, Ste 301B

Austin, Texas 78757

If Northbound on Hwy 183 -take the Peyton Gin/Ohlen Road exit and stay in the left lane so you can turn left onto Anderson Square. Turn right into 8000 Anderson Square and immediately turn left, then right at the first chance. 301B is the end building on your right.

If Southbound on Hwy 183- take the Peyton Gin/Ohlen Road exit and turn right onto Anderson Square. Turn right into 8000 Anderson Square and immediately turn left then right at the first chance. 301B is the end building on your right.

Corpus Christi

2820 S Padre Island Dr, Suite 105

Corpus Christi, TX 78415

From So. Padre Island Drive East, exit at Kostoryz. Loop back under the Kostoryz light, travel west on the access road to the 2820 building. The examination site is located between Kostoryz and Ayers at the 2820 Building on the North site of the SPID access road.



5

Dallas

One Empire

1140 Empire Central Dr, Suite 610

Dallas, TX 75247

From I-35E Southbound (Stemmons Fwy), exit Empire Central (#434A), turn right on Empire Central Dr. ONE EMPIRE BLDG is on the left.

From I-35E Northbound, exit Empire Central and turn Left on Empire Central. ONE EMPIRE is on the Left.

From Hwy 183 Eastbound (John carpenter Fwy), exit left on Regal row, turn right on Governors row, and turn left on Empire central. ONE EMPIRE is on the right.

From Hwy 183 Westbound - Exit Mockingbird LN turn right on Empire Central. ONE EMPIRE is on the right.

Dallas/Richardson

1701 N Collins Blvd, Suite 130

Richardson, TX 75080

From US-75 North take exit 26 onto N. Central Expressway toward Collins Blvd./Campbell Rd. turn left onto Campbell Rd. Turn left on Collins Blvd. Building is on right.

El Paso

Innovative Minds - El Paso 11436 Rojas, Suite B-10 El Paso, TX 79936

"From West: Take I-10 East. Take exit 30 toward Lee Trevino Dr. Left on N Lee Trevino Dr and merge to the far right lane. At the Bank of America, R on Rojas Dr. Innovative Minds is located on right in the Rojas Business Ctr. From East: Take I-10 West. Take exit 30 toward Lee Trevino Dr. Merge to far right lane and at the One Source Federal Credit Union, Right on Goodyear Dr. At street light, Left on Rojas Dr. Innovative Minds is located on the left in the Rojas Business Ctr."

Fort Worth

6801 McCart Avenue, Suite B-1

Fort Worth, TX 76133

From I-20 take the McCart Ave exit #435. Go South on McCart Ave passing Altamesa Blvd. You will turn left at the next light which would be Southpark Lane. To the right you may enter the 1st immediate parking entrance or the 2nd parking entrance on your right at 6801 McCart Ave Professional Building. Our office suite is B1 which is located on the Northside of the building facing Southpark Lane.

Harlingen

Innovative Minds - Harlingen 2404 F St., Suite D Harlingen, TX 78552 From McAllen. TX:

Take I-2/US-83 E. Use the right two-lanes to take the US-77 S/US-83 S exit toward Brownsville. Take the exit toward Farm to Market Rd 1479/F St/Rangerville Rd. Merge onto S Frontage Rd. Turn right on S Idaho St.

From Brownsville, TX:

Take US-77 N/US-83 N. Merge onto I-69E N/US-77 N/US-83 N. Take the exit toward Farm to Market Rd 1479/F St/Rangerville Rd. Merge onto S Frontage Rd. Turn left onto S Rangerville Rd. Turn left onto S Frontage Rd. Turn right on S Idaho St.

Innovative Minds will be on the left, next to Distinctive Drafting Design, across the street from Collison Center Auto Body. Additional parking available on Idaho Street.

Houston North (Greenbriar Place)

Greenbriar Place

650 North Sam Houston Pkwy E, Suite 535

Houston, TX 77060

From the Beltway 8 going West, exit Imperial Valley Drive. U-turn under the belt. Go East on the Service Road (N Sam Houston Pkwy E). The site is just before the Hardy Toll Road Exit.

From I-610, take 45-North toward Dallas, exit Beltway 8 - East. Go East on the Service Road of Beltway 8 (N Sam Houston Pkwy E).

Houston (East)

Atrium Building

11811 I-10 East Freeway, Suite 260

Houston, TX 77029

From I-10 East, take the Federal Rd exit #778A. U-turn under the freeway and come back on the feeder road going West. Building is on the right side, next to Pappasito's Cantina.

From I-10 West, take the Holland Rd exit. Stay on the feeder road. Building is on the right side, next to Pappasito's Cantina.

Houston (Southwest)

One West Belt 9555 W. Sam Houston Pkwy South, Suite 250 Houston, TX 77099



The street address is on the marquee in front of the building (9555 West Sam Houston Parkway South). On a smaller sign, sitting down in the grass next to the entry on Bissonnet, is the notation, "One West Belt". The Sam Houston Pkwy is also known as Beltway 8.

From US 59, heading South: Take the Bissonnet exit and turn right onto Bissonnet. Go about one mile - the building is on the right just before you reach the West Sam Houston Pkwy. You can turn right from Bissonnet into the parking lot, or, if you come to the Beltway, turn right onto the feeder road and then an immediate right into the parking lot.

From US 59, heading North: Take the Bissonnet exit and turn left (under the freeway) onto Bissonnet. Go about one mile - the building is on the right just before you reach the West Sam Houston Pkwy. You can turn right from Bissonnet into the parking lot, or, if you come to the Beltway, turn right onto the feeder road and then an immediate right into the parking lot.

From the West Sam Houston Pkwy South (also known as Beltway 8), heading South: Take the Bissonnet exit and turn left (under the freeway) onto Bissonnet. Turn left into the parking lot of the first building on the left.

From the West Sam Houston Pkwy South (also known as Beltway 8), heading North: Take the West Bellfort exit and travel about two miles on the feeder road to Bissonnet. Turn right on Bissonnet and then left into the parking lot of the first building on the left, OR do not turn on Bissonnet but drive through the intersection and then make an immediate right into the parking lot.

Houston (Northwest)

9800 Northwest Freeway Suite 200

Houston, TX 77092

From Hwy 290 EASTBOUND take Exit 13C toward West T C Jester Blvd. Stay Straight to go onto N Loop Fwy W. Make a U-turn onto N Loop Fwy W. Stay on the feeder road, Sheraton Hotel is on the right as the road curves right. Turn into the parking lot immediately after the Sheraton Hotel and before the office building. Site is on the 2nd floor.

Driving north on Loop 610 West exit at T.C.Jester and then U-turn under Loop 610. Stay on the feeder road, Sheraton Hotel is on the right as the road curves right. Turn into the parking lot immediately after the Sheraton Hotel and before the office building. Site is on the 2nd floor.

Driving west on Loop 610 North, exit at T.C. Jester and then U-turn under Loop 610. Stay on the feeder road, Sheraton Hotel is on the right as the road curves right. Turn into the parking lot immediately after the Sheraton Hotel and before the office building. Site is on the 2nd floor.

Lubbock

The Center 4413 82nd St., Suite 210 Lubbock, TX 79424

From S Loop 289, take the Quaker Ave exit and go South. Turn right on 82nd St.

McAllen

7112 N. 10th Street Suite 100

McAllen, TX 78504

From S Expressway 281/S US-281, turn right onto E Trenton Rd. Turn left onto N 10th St/TX-336. Robin Business Park is on the left. Turn left to enter the park. 7112 will be on your left behind the restaurant. The test center is located in Suite 100.

Upon arrival, please report directly to the test center. If the door is locked, please wait in your vehicle until 1/2 hour before your exam is to begin.

Midland

Westwood Village Shopping Center 4200 West Illinois Avenue, Suite 200

Midland, TX 79703

From I-20, take Midkiff Road exit. Go North on Midkiff Road. Take a left on Illinois Ave. Go .8 miles and turn right into Chinese Kitchen's parking lot at 4200 W Illinois. Suite is at the end of the left Strip.

From Business 20 (Old Hwy 80) going West, follow Front Street until Wall St Traffic light. Go 2 blocks and turn right on Midkiff. Turn left on Illinois. Go .8 miles and turn right into Chinese Kitchen's parking lot at 4200 W Illinois. Suite is at the end of the left Strip.

From North Hwy 349, Look for Loop 250 West (just before overpass). Turn right at Loop and go 2 miles to Exit Midkiff. Turn left at traffic light. Turn right at Illinois traffic signal. Turn right onto Chinese Kitchen's parking Lot at 4200 W Illinois. Suite is at the end of the left Strip.

San Antonio

6655 First Park 10 Blvd., Suite 230, San Antonio, TX 7821

From I-10 West - Take exit 565A towards Crossroads Blvd/Balcones Heights and merge onto Frontage Rd. Turn right onto First Park Ten Blvd and go about ½ mile. The building will be on the right.

San Antonio

9502 Computer Drive, Ste 105 San Antonio, TX 78229



From I-10 West, take exit 561 for Wurzbach and Medical Drive. Stay on the access road passed Medical Drive, then turn left on Wurzbach (going under the freeway). Proceed one block on Wurzbach, then turn left on Bluemel. Proceed one block on Bluemel, turn left on Computer Drive, then turn right into the parking lot for the Neuromuscular Institute of Texas at 9502 Computer Drive. PSI is in suite 105.

From I-10 East, take the Wurzbach exit and turn right on Wurzbach (going under the freeway), then follow the directions above.

Tyler

3800 Paluxy Dr, Suite 310

Tyler, TX 75703

From 1-20, turn south on Hwy 69 and go to Loop 323. Turn right on 323 and follow 323 to the intersection of Paluxy Dr. Turn right on Paluxy Drive. The Paluxy Square Complex will be immediately on the left. Go to Building 3 which is in the back.

Waco

345 Owen Lane, Suite 124

Waco, TX 76710

From TX-6, take the Waco Drive exit, loop under the bridge where you will be on Sanger Ave, turn right on Owen Ln. The examination site is behind the Richland Mall and directly across the street from the City of Waco water tower. If you are coming in on the South Hwy 6, take the South Loop 340, then take Sanger Ave Exit.

SCORE REPORTING

Your score will be given to you immediately following completion of the examination. The following summary describes the score reporting process:

- <u>On screen</u> your score will appear immediately on the computer screen. This will happen automatically at the end of the time allowed for the examination;
 - If you pass, you will immediately receive a successful notification.
 - If you do not pass, you will receive a diagnostic report indicating your strengths and weaknesses by examination type with the score report.
- On paper an official score report will be printed at the examination site.

DUPLICATE SCORE REPORTS

You may request a duplicate score report by emailing scorereport@psionline.com or by calling (833) 333-4741.

NON-SCORED ITEMS

Your examination contains non-scored questions. The use of such questions is an essential step in developing accurate future examinations. These questions will NOT be scored and time to answer them has been added to the time allowed.

EXAMINATION CONTENT OUTLINES

GENERAL WELL DRILLER

General Well Driller Examination

60 Scored Items - 110 Minutes - 70% Correct to Pass

5 Non-Scored Items - 10 Minutes

Examination Fee \$52

Subject Area	# of Items
Texas Law and Rule	20
Safety	10
Hydrology and Geology	10
Groundwater Protection	15
Rigs	5



The reference material listed below was used to prepare the questions for the examinations. When responding to the test questions, do not consider code exceptions unless the test question specifically directs you to consider them.

This examination is CLOSED BOOK.

The following reference materials may be purchased directly from the publisher or from a bookstore. Exams are based on the most recent edition unless otherwise specified below.

- Aquifers of Texas, Report 380, July 2011, https://www.twdb.texas.gov/publications/reports/numbered_reports/doc/R380_AquifersofTexas.pdf
- Groundwater and Wells, 3rd Edition, 2007, Fletcher G Driscoll, Johnson Screens, National Groundwater Association (NGWA), Amazon.com or local library.
- Occupational Safety and Health Standards (OSHA)
 - 1910.95 Occupational noise exposure https://www.osha.gov/laws-regs/regulations/standardnumber/1910/1910.95
 - 1910.147 The control of hazardous energy (lockout/tagout), https://www.osha.gov/laws-regs/regulations/standardnumber/1910/1910.147
 - 1910.181 Derricks https://www.osha.gov/laws-regs/regulations/standardnumber/1910/1910.95
 - 1910.184 Slings https://www.osha.gov/laws-regs/regulations/standardnumber/1910/1910.181
 - 1910.333 Selection and use of work practices https://www.osha.gov/laws-regs/regulations/standardnumber/1910/1910.333
 - 1926.104 Safety belts, lifelines, and lanyards https://www.osha.gov/laws-regs/regulations/standardnumber/1926/1926.104
 - 1926.1413 Wire rope inspection https://www.osha.gov/laws-regs/regulations/standardnumber/1926/1926.1413
- Texas Law, Texas Occupations Code, Chapter 1901, https://statutes.capitol.texas.gov/Docs/OC/htm/OC.1901.htm
- Texas Rule, Title 16 Texas Administrative Code, Chapter 76, https://texreg.sos.state.tx.us/public/readtac\$ext.ViewTAC?tac_view=4&ti=16&pt=4&ch=76&rl=Y
- The Drilling Manual, 5th Edition, 2015, ISBN-13: 978-1-4398-1420-8, https://ebook4scaricare.com/gratis/the-drilling-manual-fifth-edition/
- Water Well Handbook, 7th Edition, 1993, Missouri Water Well Association, www.ngwa.org

WATER WELL DRILLER

Water Well Driller Examination
70 Scored Items - 112 Minutes - 70% Correct to Pass
5 Non-Scored Items - 8 Minutes
Examination Fee \$52

Subject Area	# of Items
Design, Construction, and Completion	35
Well Construction	
Siting	
Plugging	
Geology and Hydrology	12
Water Quality	
Aquifer Properties	
Lithology	
Well Rehabilitation	4
Texas Law and Rule	15
Apprenticeships	



Reports	
Licensee Responsibilities	
Safety	4

The reference material listed below was used to prepare the questions for the examinations. When responding to the test questions, do not consider code exceptions unless the test question specifically directs you to consider them.

This examination is CLOSED BOOK.

The following reference materials may be purchased directly from the publisher or from a bookstore. Exams are based on the most recent edition unless otherwise specified below.

- <u>Texas Law, Texas Occupations Code</u>, Chapter 1901. Water Well Drillers, http://www.statutes.legis.state.tx.us/Docs/OC/htm/OC.1901.htm
- Texas Rule, Title 16 Texas Administrative Code, Chapter 76, https://texreg.sos.state.tx.us/public/readtac\$ext.ViewTAC?tac_view=4&ti=16&pt=4&ch=76&rl=Y
- Groundwater and Wells, 3rd Edition, 2007, Fletcher G Driscoll, Johnson Screens, National Groundwater Association (NGWA).
 Amazon.com or local library
- Ground-water Quality of Texas, An Overview of Natural and Man-Affected Conditions, Texas Water Commission Report 89-01. http://www.twdb.texas.gov/publications/reports/other_reports/doc/miscreport89-01/R89-01.pdf
- Occupational Safety and Health Standards (OSHA)
 - 1910.135 Head protection, https://www.osha.gov/laws-regs/regulations/standardnumber/1910/1910.135
 - 1910.181 Derricks https://www.osha.gov/laws-regs/regulations/standardnumber/1910/1910.95
 - 1910.333 Selection and use of work practices https://www.osha.gov/laws-regs/regulations/standardnumber/1910/1910.333
- Manual of Water Well Construction Practices, Third Edition, 2017, https://my.ngwa.org/NC_Product?id=a185000000BYucsAAD
- <u>Environmental Remediation Drilling Safety Guidelines.https://www.ngwa.org/docs/default-source/default-document-library/membership/erdsg.pdf?sfvrsn=7e037821_2</u>
- Handbook of Suggested Practices for the Design and Installation of Ground-Water Monitoring Wells.
 https://www.epa.gov/quality/handbook-suggested-practices-design-and-installation-ground-water-monitoring-wells
- The Drilling Manual, 5th Edition, ISBN-13: 978-1-4398-1420-8. Amazon.com https://ebook4scaricare.com/gratis/the-drilling-manual-fifth-edition/

MONITOR WELL DRILLER

Monitor Well Driller Examination
65 Scored Items - 100 Minutes - 70% Correct to Pass
6 Non-Scored Items - 20 Minutes
Examination Fee \$52

Subject Area	# of
Subject Area	Items
Design, Construction, and Completion	33
Well Construction	
Siting	
Plugging	
Geology and Hydrology	14
Water Quality	
Aguifer Properties	



Lithology	
Texas Law and Rule	14
Apprenticeships	
Reports	
Licensee Responsibilities	
Safety	4

The reference material listed below was used to prepare the questions for the examinations. When responding to the test questions, do not consider code exceptions unless the test question specifically directs you to consider them. This examination is CLOSED BOOK.

The following reference materials may be purchased directly from the publisher or from a bookstore. Exams are based on the most recent edition unless otherwise specified below.

- Texas Rule, Title 16 Texas Administrative Code, Chapter 76. https://texreg.sos.state.tx.us/public/readtac\$ext.ViewTAC?tac_view=4&ti=16&pt=4&ch=76&rl=Y
- Groundwater and Wells, 3rd Edition, 2007, Fletcher G Driscoll, Johnson Screens, National Groundwater Association (NGWA).
 Amazon.com or local library
- Ground-water Quality of Texas, An Overview of Natural and Man-Affected Conditions, Texas Water Commission Report 89-01. http://www.twdb.texas.gov/publications/reports/other_reports/doc/miscreport89-01/R89-01.pdf
- Handbook of Suggested Practices for the Design and Installation of Ground-Water Monitoring Wells. https://www.epa.gov/quality/handbook-suggested-practices-design-and-installation-ground-water-monitoring-wells
- Environmental Remediation Drilling Safety Guidelines. https://www.ngwa.org/docs/default-source/default-document-library/membership/erdsg.pdf?sfvrsn=7e037821_2
- Occupational Safety and Health Standards (OSHA)
 - 1910.135 Head protection, https://www.osha.gov/laws-regs/regulations/standardnumber/1910/1910.135
 - 1910.181 Derricks https://www.osha.gov/laws-regs/regulations/standardnumber/1910/1910.95
 - 1910.333 Selection and use of work practices https://www.osha.gov/laws-regs/regulations/standardnumber/1910/1910.333
- The Drilling Manual, 5th Edition, ISBN-13: 978-1-4398-1420-8. Amazon.com https://ebook4scaricare.com/gratis/the-drilling-manual-fifth-edition/
- Texas Law, Texas Occupations Code, Chapter 1901. Water Well Drillers. http://www.statutes.legis.state.tx.us/Docs/OC/htm/OC.1901.htm

CLOSED LOOP GEOTHERMAL WELL DRILLER

Closed Loop Geothermal Well Driller Examination
30 Scored Items - 45 Minutes - 70% Correct to Pass
3 Non-Scored Items - 15 Minutes
Examination Fee \$43



CONTENT OUTLINE

Subject Area	# of Items
Design, Construction, and Completion	22
Drilling Methods	
Siting	
Loop Installation	
Pipe Fusion	
Grouting	
Texas Law and Rule	6
Apprenticeships	
Reports	
Licensee Responsibilities	
Safety	2

REFERENCE LIST

The reference material listed below was used to prepare the questions for the examinations. When responding to the test questions, do not consider code exceptions unless the test question specifically directs you to consider them.

This examination is CLOSED BOOK.

The following reference materials may be purchased directly from the publisher or from a bookstore. Exams are based on the most recent edition unless otherwise specified below.

- <u>Texas Rule, Title 16 Texas Administrative Code</u>, Chapter 76. https://texreg.sos.state.tx.us/public/readtac\$ext.ViewTAC?tac_view=4&ti=16&pt=4&ch=76&rl=Y
- Groundwater and Wells, 3rd Edition, 2007, Fletcher G Driscoll, Johnson Screens, National Groundwater Association (NGWA), Amazon.com or local library
- Closed-Loop Geothermal Heat Pump System, Design and Installation Standards, 2017, https://igshpa.org/wp-content/uploads/2019/01/2017_IGSHPA_Standards-restricted.pdf
- <u>Environmental Remediation Drilling Safety Guidelines.</u> <u>https://www.ngwa.org/docs/default-source/default-document-library/membership/erdsg.pdf?sfvrsn=7e037821_2</u>
- Occupational Safety and Health Standards, Title 29, Part 1910 (Study 1910.135 Head Protection and 1910.181 Derricks).
 https://www.osha.gov/laws-regs/regulations/standardnumber/1910
- The Drilling Manual, 5th Edition, ISBN-13: 978-1-4398-1420-8. Amazon.com https://ebook4scaricare.com/gratis/the-drilling-manual-fifth-edition/
- Texas Law, Texas Occupations Code, Chapter 1901. Water Well Drillers. http://www.statutes.legis.state.tx.us/Docs/OC/htm/OC.1901.htm

INJECTION WELL DRILLER

Injection Well Driller Examination

30 Scored Items - 45 Minutes - 70% Correct to Pass

3 Non-Scored Items - 15 Minutes

Examination Fee \$43

Subject Area	# of
Subject Area	Items
Design, Construction, and Completion	16
Well Construction	
Siting	
Plugging	



Geology and Hydrology	6
Water Quality	
Aquifer Properties	
Lithology	
Texas Law and Rule	6
Apprenticeships	
Reports	
Licensee Responsibilities	
Safety	2

The reference material listed below was used to prepare the questions for the examinations. When responding to the test questions, do not consider code exceptions unless the test question specifically directs you to consider them.

This examination is CLOSED BOOK.

The following reference materials may be purchased directly from the publisher or from a bookstore. Exams are based on the most recent edition unless otherwise specified below.

- Texas Rule, Title 16 Texas Administrative Code, Chapter 76. https://texreg.sos.state.tx.us/public/readtac\$ext.ViewTAC?tac_view=4&ti=16&pt=4&ch=76&rl=Y
- Groundwater and Wells, 3rd Edition, 2007, Fletcher G Driscoll, Johnson Screens, National Groundwater Association (NGWA).
 Amazon.com or local library
- Manual of Water Well Construction Practices, Third Edition, 2017, https://my.ngwa.org/NC__Product?id=a185000000BYucsAAD
- Environmental Remediation Drilling Safety Guidelines. https://www.ngwa.org/docs/default-source/default-document-library/membership/erdsg.pdf?sfvrsn=7e037821_2
- Occupational Safety and Health Standards, Title 29, Part 1910 (Study 1910.135 Head Protection and 1910.181 Derricks).
 https://www.osha.gov/laws-regs/regulations/standardnumber/1910
- <u>The Drilling Manual</u>, 5th Edition, ISBN-13: 978-1-4398-1420-8. Amazon.com https://ebook4scaricare.com/gratis/the-drilling-manual-fifth-edition/
- Texas Law, Texas Occupations Code, Chapter 1901. Water Well Drillers. http://www.statutes.legis.state.tx.us/Docs/OC/htm/OC.1901.htm

DEWATERING WELL DRILLER

Dewatering Well Driller Examination

30 Scored Items - 45 Minutes - 70% Correct to Pass

3 Non-Scored Items - 15 Minutes

Examination Fee \$43

Subject Area	# of Items
Design, Construction, and Completion	16
Well Construction	
Plugging	
Geology and Hydrology	6
Water Quality	
Aquifer Properties	
Lithology	
Texas Law and Rule	6
Apprenticeships	
Reports	
Licensee Responsibilities	



Safety 2

The reference material listed below was used to prepare the questions for the examinations. When responding to the test questions, do not consider code exceptions unless the test question specifically directs you to consider them.

This examination is CLOSED BOOK.

The following reference materials may be purchased directly from the publisher or from a bookstore. Exams are based on the most recent edition unless otherwise specified below.

- Texas Law, Texas Occupations Code, Chapter 1901. Water Well Drillers. http://www.statutes.legis.state.tx.us/Docs/OC/htm/OC.1901.htm
- <u>Texas Rule, Title 16 Texas Administrative Code</u>, Chapter 76. https://texreg.sos.state.tx.us/public/readtac\$ext.ViewTAC?tac_view=4&ti=16&pt=4&ch=76&rl=Y
- Groundwater and Wells, 3rd Edition, 2007, Fletcher G Driscoll, Johnson Screens, National Groundwater Association (NGWA).
 Amazon.com or local library
- Environmental Remediation Drilling Safety Guidelines. https://www.ngwa.org/docs/default-source/default-document-library/membership/erdsg.pdf?sfvrsn=7e037821_2
- Occupational Safety and Health Standards, Title 29, Part 1910 (Study 1910.135 Head Protection and 1910.181 Derricks).
 https://www.osha.gov/laws-regs/regulations/standardnumber/1910





EXAMINATION ACCOMMODATIONS OR OUT-OF-STATE TESTING REQUEST FORM

All examination centers are equipped to provide access in accordance with the Americans with Disabilities Act (ADA) of 1990. Applicants with disabilities or those who would otherwise have difficulty taking the examination may request Exam Accommodations.

REQUEST ACCOMMODATION VIA ONLINE

Applicants with disabilities or those who would otherwise have difficulty taking the examination should request for alternative arrangements by Clicking Here. You will be contacted via email within 48 hours.

Requirements for examination accommodation requests:

You are required to submit documentation from the medical authority or learning institution that rendered a diagnosis. Verification must be submitted to PSI on the letterhead stationery of the authority or specialist and include the following:

- Description of the disability and limitations related to testing
- Recommended accommodation/modification
- Name, title and telephone number of the medical authority or specialist
- Original signature of the medical authority or specialist

REQUEST ACCOMMODATION VIA FAX OR EMAIL

If you prefer you may fax this form, along with supporting documentation, to (702) 932-2666 or email it to examaccommodations@psionline.com. After 4 days, PSI Exam Accommodations will email you confirmation of approval with instructions for the next step.

Date:		ID#:	
Legal Na	nme:		
	Last Name	First N	ame
Address:			
	Street	Citv. S	tate. Zip Code
Telepho	ne: ()	Email A	ddress:
Check an	y examination accommodations you require (request	s must	concur with documentation submitted):
	Reader (as accommodation for visual impairment or learning disability)		Extended time (Additional time requested:)
	Large-print written examination		Request for a translated examination (this request does not require additional documentation) You will be advised of the cost once PSI receives the quote for the translation. This fee will be paid by the candidate.
	*Out-of-State Testing Request (this request does not require additional documentation)		
Site requested:*You may email your out-of-state request to OutofStateRequest@psionline.com for written exams only			nline.com for written exams only

YOU MUST BE APPROVED BY TDLR TO TAKE THIS EXAMINATION

DO NOT SCHEDULE YOUR EXAMINATION UNTIL THIS DOCUMENTATION HAS BEEN RECEIVED AND PROCESSED BY PSI SPECIAL ACCOMMODATIONS



PSI Services LLC 3210 E Tropicana Las Vegas, NV 89121